

Deluxe Angle Stop

Delxue Angle Stop With Flange and Decorative Handle

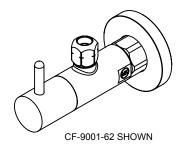
Features

- Quarter turn ceramic disc cartridge
- Use with 1/2" copper pipe 1/2" nominal compression (5/8" OD) inlet
- 3/8" OD compression outlet
- Replace "XX" with desired handle series
- All brass construction
- Over 28 finishes including 13 PVD finishes

Codes/Standards Applicable

Product meets or exceeds the following:

- ASME A112.18.1/CSA B125.1
- ADA compliant (with lever handles)





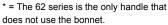
CF-9001-XX SHOWN where "XX" represents handle options

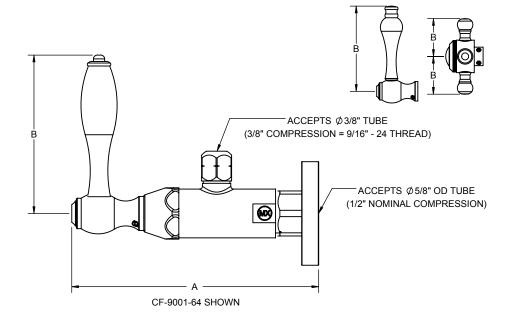
XX = DENOTES HANDLE STYLE

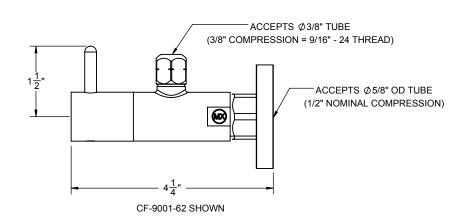
CF-9001-XX

CF-9001-62

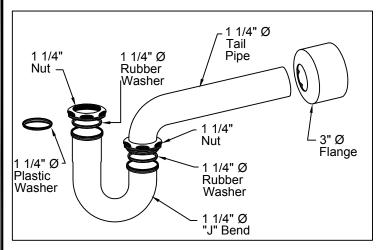
05 0004 VV 37								
CF-9001-XX-ZZ								
HANDLE	Α	В						
30K	5 1/8"	3 1/8"						
30XF	4 5/8"	1 1/2"						
30XK	4 5/8"	1 1/2"						
30F	5 1/8"	3 1/8						
33	5 3/16"	3 1/8"						
34	5 3/16"	1 1/8"						
35	4 15/16"	3 1/2"						
36	4 15/16"	3 1/8"						
42	5 3/16"	3 1/8"						
44	4 15/16"	2 15/16"						
45	4 11/16"	3"						
45X	4 9/16"	1 3/8"						
46	5 3/16"	3 7/8"						
47	5 1/16"	1 3/8"						
48	4 3/4"	3 1/8"						
48X	4 3/4"	1 1/2"						
55	5 3/16"	3 5/16"						
59	5 1/2"	3"						
60	4 7/8"	1 5/16"						
62*	4 1/4"	1 1/2"						
63	5 3/16"	1 3/8"						
64	5 3/16"	3 5/16"						
65	4 13/16"	1 3/8"						
66	5"	2 1/4"						
67	5 3/16"	1 3/8"						
68	4 15/16"	3 5/16"						
69	4 15/16"	3 1/2"						
70	4 1/2"	2 3/4"						
71	71 5 5/16"							
72	5 5/16"	1 7/8" 1 1/4						
74	5 1/8"	3"						
77	4 5/16"	2 3/4"						
77R	5 1/16"	1"						
E3	4 9/16"	2 3/4" 2 3/4"						
E4	E4 4 11/16" 2 3/4							
* = The 62 series is the only handle that								



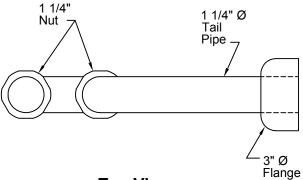




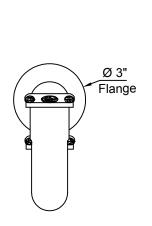
SUPPLY STUB-OUT MIN: 1 1/4" MAX: 1 5/8"

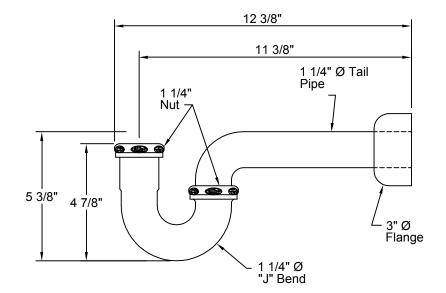


Isometric View



Top View





Front View

Side View



	FIXTURE: 1 1/4" "P" Trap Kit		REVISIONS	REV DATE	STARTING DATE: April 11, 2002
					APPRVD DATE:
®	MODEL #: 9076				APPRVD BY:
	DWG NO:	REV:			SCALE: None
l	•				DRAWN BY: William Linares william@calfaucets.com