

VP12H1D21F Profiles Wanity - Specification Sheet

Features

- Color and style matched to Profiles styling suite
- Modular Vanity Build arrays both stacked and ganged
- Mates to both H1D21 (7.5" high) & H2D21 (15" high) Series
- Handleless ergonomic continuous drawer
- Includes 4 glass organizing bins

Construction

- All aluminum and glass construction designed for disassembly and recycle, aluminum structural frame and drawer sides, glass drawer fronts, and safety backed glass drawer bottom
- · Heavy duty, full extension, soft close drawers slides
- Constructed for wall hanging loads with stone tops
- Glass fronts and optional side kits are replaceable
- Includes installation hardware using secure structural bolts
- Glass side kits sold separately

Codes/Standards Applicable

- Night Light Option is ETL certified to:
 - UL 2108
 - CSA Standard C22.2 No. 12



e kits installed

Two H2 - 15" (381 mm) Profiles vanities stacked
Total height 30" (762 mm)

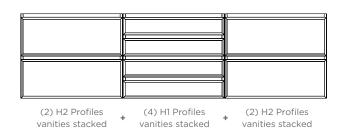
Dimensions Height: 7-1/2" (191 mm)

Width: 12-1/8" (308 mm) - with side kits installed

Depth: 21-7/8" (556 mm)

Options

- · Choice of front Tip out or full width drawer
- Integrated night light with light bar built into top frame provides drawer illumination and for wayfinding light in either 2700 kelvin or 4000 kelvin
- Metal frame finishes: Polished Nickel, Chrome, Matte Black, and Matte Gold
- Glass finish options: Mirror, patterned glass, and back painted glass - gloss or matte
- \cdot Other widths available 24" (613 mm) / 30" (765 mm) / 36" (918 mm)
- 15" (381 mm) drawer height available H2
- Larger depth available 18-7/8" (479 mm) D18



Model Number Key								
Vanity	Profiles	Width	Height	Depth	Drawer Style	Glass Finish	Light	Metal Frame Finish
V	P	12"	H1 = 7-1/2"	D21 = 21-7/8"	F = Full Drawer	10 = Mirror 11 = Tinted Gray Mirror 12 = Satin Bronze 19 = Satin White 20 = Black 21 = White 22 = Beach 23 = Ocean 24 = Smoke Screen 25 = Silver Screen 26 = Matte White 27 = Matte Gray 28 = Matte Black	N = Base L = Night Light	76 = Chrome 77 = Polished Nickel 82 = Matte Gold 83 = Matte Black

Electrical System

Night light option - 12VDC plug-in transformer
 Locate wall outlet as per installation instructions 209-1231

Optional Accessories

- Robern Engineered Stone Tops and porcelain sink available
- · Assorted glass bins:
 - Divided storage (GLASSBIN6.38)
- Small (GLASSBIN3.25)
- Medium (GLASSBIN5.25)
- Large (GLASSBIN8.5)
- Hair Styling Organizer (VAHAIRORG)

10-1/2" (267 mm)

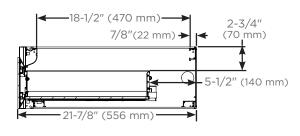
Top view for plumbing and sink clearance

Modularity Accessories

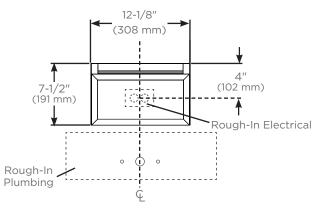
Available in 4 heights (based on final configuration)

- Side kits (Single):
 - 7-1/2" (VM1SKH1D21##)
 - 22-1/2" (VM1SKH3D21##)
- Side kits (Pair):
 - 7-1/2" (VM2SKH1D21##)
 - 22-1/2" (VM2SKH3D21##)
- Ganging kits:
 - 7-1/2" (VMGKITH1)
 - •22-1/2" (VMGKITH3)
- Alcove finishing kits:
 - 7-1/2" (VMAKITH1)
 - 22-1/2" (VMAKITH3)

- 15" (VM1SKH2D21##)30" (VM1SKH4D21##)
- ·
- 15" (VM2SKH2D21##)30" (VM2SKH4D21##)
- 15" (VMGKITH2)
- 30" (VMGKITH4)
- 15" (VMAKITH2)
- 30" (VMAKITH4)



Side views for plumbing and sink clearance with door front



Front view with side kits

Installation Notes

Install this product according to the installation guide 209-1231.

- The Robern Engineered Stone Tops and porcelain sinks are recommended for this vanity.
- · Special site preparation is required. Wall bracing and Robern supplied hardware are recommended.
- If a sink will be installed, the plumbing must be roughed into the plumbing cutout area of the vanity. Refer to the sink rough-in and the vanity rough-in for proper placement. The water supply and drain lines must be installed before installing the vanity.

