

### **Model 975XL2SE**

# Reduced Pressure Principle Assembly with 90° Elbows

### **Application**

Ideal for use where Lead-Free\* valves are required. Designed for installation on potable water lines to protect against both backsiphonage and backpressure of contaminated water into the potable water supply. Elbows allow for a very small installation footprint for confined spaces or landscaping. Assembly shall provide protection where a potential health hazard exists.



## Size 3/4"-1" (975XL2SE)

Size 1-1/4"-2" (975XL2SEU)







### **Standards Compliance**

- ASSE® Listed 1013
- IAPMO® Listed
- CSA® Certified
- AWWA compliant C511
- Approved by the Foundation for Cross Connection Control and Hydraulic Research at the University of Southern California
- Certified to NSF/ANSI 372\* by IAPMO R&T
- NSF® Listed Standard 61 & 372\* (SE only)
   \*(0.25% MAX. WEIGHTED AVERAGE LEAD CONTENT)

#### **Materials**

Main valve body
Access covers
Cast Bronze ASTM B 584
Cast Bronze ASTM B 584
Elbows
Cast Bronze ASTM B 584
Fasteners
Stainless Steel, 300 Series
Elastomers
Silicone (FDA approved)

Buna Nitrile (FDA approved)
Polymers Noryl™, NSF Listed
Options to the Company of the Company o

Springs Stainless steel, 300 series Ball valve handles Nickel plated carbon steel

### **Options**

(Suffixes can be combined)

- with full port QT ball valves (3/4" -1" standard)

U - with full port QT union ball valves (1 1/4" -2"

standard)

SH - with stainless steel ball valve handles

## Features

Sizes: 3/4", 1", 1-1/4", 1-1/2", 2"

Maximum working water pressure

Maximum working water temperature

Hydrostatic test pressure

End connections Threaded

175 PSI
180°F
350 PSI
ANSI B1.20.1

### **Accessories**

Air gap (Model AG)

Repair kits (rubber only)

☐ Thermal expansion tank (Mdl. XT)

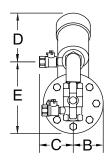
Soft seated check valve (Model 40XL2)

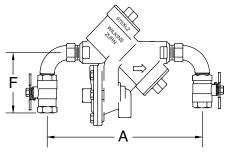
Shock arrester (Model 1250XL)

QT-SET Quick Test Fitting Set

Relief Valve discharge port:

3/4" - 1" - 0.63 sq. in. 1 1/4" - 2" - 1.19 sq. in.





### Dimensions & Weights (do not include pkg.)

		DIMENSIONS (approximate)															
MODEL SIZE		А		В		С		D		E		F		F UNION BALL VALVES		WEIGHT	
3/4	20	11 5/8	295	2 1/8	54	3	76	3 1/2	89	5	127	5 13/16	148	6 7/8	175	14	6.4
1	25	11 5/8	295	2 1/8	54	3	76	3 1/2	89	5	127	6 5/16	160	7 1/4	184	15	6.8
1 1/4	32	13 5/16	338	2 3/4	70	3 1/2	89	5	127	6 3/4	171	N/A	N/A	6 5/16	160	29	13.2
1 1/2	40	13 1/2	343	2 3/4	70	3 1/2	89	5	127	6 3/4	171	N/A	N/A	7 1/2	191	29	13.2
2	50	14 5/16	364	2 3/4	70	3 1/2	89	5	127	6 3/4	171	N/A	N/A	8 5/8	219	36	16.3

Zurn Industries, LLC | Wilkins

1747 Commerce Way, Paso Robles, CA U.S.A. 93446 Ph. 855-663-9876, Fax 805-238-5766

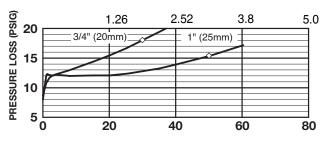
In Canada | Zurn Industries Limited

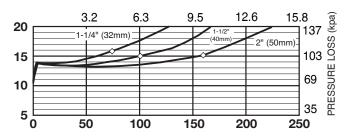
3544 Nashua Drive, Mississauga, Ontario L4V 1L2 Ph. 905-405-8272, Fax 905-405-1292

Rev. D Date: 8/15 Document No. BF-975XL2SE Product No. Model 975XL2SE

### MODEL 975XL2SE 3/4", 1", 1-1/4", 1-1/2" & 2" (STANDARD & METRIC)

FLOW RATES (I/s)



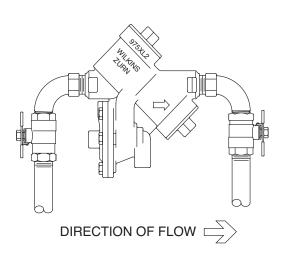


FLOW RATES (GPM)

### **Typical Installation**

Local codes shall govern installation requirements. To be installed in accordance with the manufacturers' instructions and the latest edition of the Uniform Plumbing Code. Unless otherwise specified, the assembly shall be mounted at a minimum of 12" (305mm) and a maximum of 30" (762mm) above adequate drains with sufficient side clearance for testing and maintenance. The installation shall be made so that no part of the unit can be submerged.

Capacity thru Schedule 40 Pipe									
Pipe size	5 ft/sec	7.5 ft/sec	10 ft/sec	15 ft/sec					
1/8"	1	1	2	3					
1/4"	2	2	3	5					
3/8"	3	4	6	9					
1/2	5	7	9	14					
3/4"	8	12	17	25					
1"	13	20	27	40					
1 1/4"	23	35	47	70					
1 1/2"	32	48	63	95					
2"	52	78	105	167					



DIRECTION OF FLOW

TYPICAL INSTALLATION

TYPICAL INSTALLATION

### **Specifications**

The Reduced Pressure Principle Backflow Preventer shall be certified to NSF/ANSI 372 shall be rated to 180°F and fully assembled with 90° street elbows and full port ball valves. The main body, access covers and elbows shall be low lead bronze (ASTM B 584), the seat ring and all internal polymers shall be NSF® Listed Noryl™. The seat disc elastomers shall be silicone. The first and second check valves shall be accessible for maintenance without removing the relief valve or the entire device from the line. If installed indoors, the installation shall be supplied with an air gap adapter. The Reduced Pressure Principle Backflow Preventer shall be a ZURN WILKINS Model 975XL2SE.