

# **Model 975XLST**

# **Stainless Steel Reduced Pressure Principle Backflow Prevention Assembly**

#### **Application**

Designed for installation on potable water lines to protect against both backsiphonage and backpressure of contaminated water into the potable water supply. The Model 975XLST provides protection where a potential health hazard exists. The valve's stainless steel construction is ideal in those systems that utilize liquids corrosive to copper alloys. Potential applications include: medical diagnostic equipment, food processing, distilleries, breweries, etc. Additionally, the 975XLST is ideal for applications requiring valves that are Lead-Free\*.

#### **Standards Compliance**

- ASSE® Listed 1013
- Approved by the Foundation for Cross Connection Control and Hydraulic Research at the University of Southern California
- Meets the requirements of NSF/ANSI 61\*
   \*(0.25% MAX. WEIGHTED AVERAGE LEAD CONTENT)

#### **Materials**

Main valve body
Access covers
Internals
Elastomers
Stainless steel ASTM A 351
Stainless steel ASTM A 351
Stainless steel, 300 Series
Silicone (FDA approved)
Buna nitrile (FDA approved)

Polymers NoryI™

Springs Stainless steel, 300 series
Ball Valves Stainless steel ASTM A 351
Test Cocks Stainless steel ASTM A 351

# **Features**

Sizes: 3/8", 1/2"

Maximum working water pressure 175 psi
Maximum working water temperature 180° F
Threaded connections (FNPT) ANSI B1.20.1

Relief Valve discharge port: 1/4" - 1/2" - 0.38 sg. in.



#### **Options**

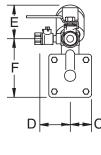
(Suffixes can be combined)

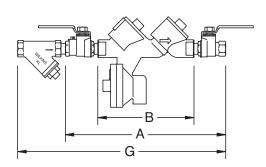
- with full port QT ball valves (standard)

L - less shut-off valves

#### **Accessories**

- ☐ Air gap (Model AG)☐ Repair kits (rubber only)
- QT-SET Quick Test Fitting Set





## Dimensions & Weights (do not include pkg.)

MOE	DEL	DIMENSIONS (approximate)											WEIGHT						
SIZ	ZE	Α		В		С	;	D		I	E		F	G		W/	ΒV	L/	BV
in.	mm	in.	mm	in.	mm	in.	mm	in.	mm	in.	mm	in.	mm	in.	mm	lbs.	kg	lbs	kg
3/8	10	10 3/4	273	5 3/4	146	1 1/2	38	2 3/4	70	2	51	4	102	14 1/4	362	7	3.2	6	2.7
1/2	15	10	254	5 3/4	146	1 1/2	38	2 3/4	70	2	51	4	102	13 1/2	343	7	3.2	6	2.7

Zurn Industries, LLC | Wilkins

1747 Commerce Way, Paso Robles, CA U.S.A. 93446 Ph. 855-663-9876, Fax 805-238-5766

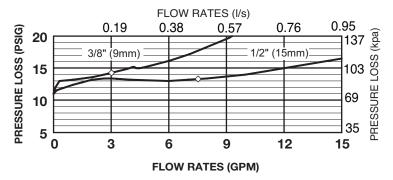
In Canada | Zurn Industries Limited

7900 Goreway Drive, Unit 10, Brampton, Ontario L6T 5W6, 877-892-5216

www.zurn.com

Rev. E Date: 1/20 Document No. BF-975XLST Product No. Model 975XLST

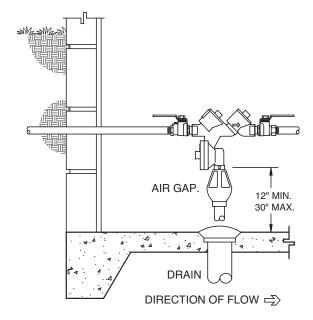
# MODEL 975XLST 3/8" & 1/2" (STANDARD & METRIC)



#### **Typical Installation**

Local codes shall govern installation requirements. To be installed in accordance with the manufacturers' instructions and the latest edition of the Uniform Plumbing Code. Unless otherwise specified, the assembly shall be mounted at a minimum of 12" (305mm) and a maximum of 30" (762mm) above adequate drains with sufficient side clearance for testing and maintenance. The installation shall be made so that no part of the unit can be submerged or where relief valve discharge could cause damage.

Capacity thru Schedule 40 Pipe									
Pipe size	5 ft/sec	7.5 ft/sec	10 ft/sec	15 ft/sec					
1/8"	1	1	2	3					
1/4"	2	2	3	5					
3/8"	3	4	6	9					
1/2"	5	7	9	14					
3/4"	8	12	17	25					
1"	13	20	27	40					
1 1/4"	23	35	47	70					
1 1/2"	32	48	63	95					
2"	52	78	105	167					



INDOOR INSTALLATION

#### **Specifications**

The Reduced Pressure Principle Backflow Preventer shall be certified to NSF/ANSI 61, shall be ASSE® Listed 1013, rated to 180° F and supplied with full port ball valves. The main body and access covers shall be stainless steel (ASTM A 351), the seat ring and all internal polymers shall be Noryl™ and the seat disc elastomers shall be silicone. The checks shall be oriented at a 45° angle upward and accessible for maintenance without removing the relief valve or the entire device from the line. If installed indoors, the installation shall be supplied with an air gap and "y" type strainer. The Reduced Pressure Principle Backflow Preventer shall be a ZURN WILKINS Model 975XLST.